Tunable Coupling of Superconducting Qubits

Alexandre Blais,^{1,*} Alexander Maassen van den Brink,^{2,†} and Alexandre M. Zagoskin^{2,3,‡}

¹Département de Physique and Centre de Recherche sur les Propriétés Électroniques de Matériaux Avancés,

Université de Sherbrooke, Sherbrooke, Québec, Canada J1K 2R1

²D-Wave Systems Inc., 320-1985 West Broadway, Vancouver, British Columbia, Canada V6J 4Y3

³Physics and Astronomy Department, The University of British Columbia, 6224 Agricultural Road,

Vancouver, British Columbia, Canada V6T 1Z1

(Received 13 July 2002; published 24 March 2003)

We study an LC circuit implemented using a current-biased Josephson junction (CBJJ) as a tunable coupler for superconducting qubits. By modulating the bias current, the junction can be tuned in and out of resonance and entangled with the qubits coupled to it. One can thus implement two-qubit operations by mediating entanglement. We consider the examples of CBJJ and charge-phase qubits. A simple recoupling scheme leads to a generalization to arbitrary qubit designs.

DOI: 10.1103/PhysRevLett.90.127901

PACS numbers: 03.67.Lx, 73.23.Hk, 74.50.+r

Significant successes in manipulating the quantum state of superconducting qubits [1–4] once more make them prime candidates for a solid-state quantum computer [5]. Since the experiments yield single-qubit coherence times close to the accepted limits [6], one can focus on other steps towards realizing the potential of quantum information processing [7] in these systems. The critical next step is controlled coupling of, at least, two qubits.

Several coupling mechanisms are possible, e.g., capacitive coupling [8] for charge, charge-phase [1], and current-biased Josephson-junction (CBJJ) qubits [2,3]. Importantly, it is simple to implement and recently enabled entangling two charge qubits [4]. Also, this type of coupling can be turned on and off by tuning the qubits' level spacings in and out of resonance [if the interaction Hamiltonian is off diagonal in the computational basis, e.g., $\sigma_x \otimes \sigma_x$]. A clear disadvantage is that tuning the qubits themselves may cause extra decoherence. Moreover, not all qubits are thus tunable, or have off-diagonal interactions. To avoid this problem, the coupling can be controlled using refocusing pulses—similar to liquid-state NMR, where the J coupling must be refocused [9]. In this case, universal quantum computing is still possible, but imperfect refocusing introduces errors and the threshold for fault tolerance is not yet known.

We propose to capacitively couple superconducting qubits to a CBJJ, implementing an LC circuit and acting as a tunable bus. This parallels cavity QED [10] (the CBJJ and qubits playing the roles of the cavity and atoms, respectively) and ion traps [11]. LC circuits can also be coupled to flux qubits (inductively) [12] and other superconducting devices [13–15]. In another scheme to entangle qubits through an LC circuit [5], the latter's virtual states mediate an effective qubit-qubit interaction.

The CBJJ's kinetic inductance depends on the bias and modifies the circuit's overall inductance [16]. It thus acts as a tunable *anharmonic LC* circuit, which guarantees a nonuniform level spacing, reducing leakage to higher states. However, for anharmonic oscillators, transitions from $|n\rangle$ to $|n \pm 2\rangle$ etc. can cause leakage; this is minimized for suitable system parameters (see below).

For illustration, we first consider a pair of CBJJs, coupled by a capacitance C_c (Fig. 1; cf. Ref. [17]). One plays the role of the qubit and the other of the tunable bus. Controlled coupling of charge-phase qubits follows. Coupling of a charge qubit to a CBJJ was studied in Ref. [18].

A Josephson junction biased by a dc current has the well-known washboard potential [19]. Close to the critical bias I_c , there are few levels in each washboard well. We consider a large junction with a bias such that there are only three such levels [2]. Then, the two lowest levels in one of the wells form the qubit's computational subspace $\{|0\rangle, |1\rangle\}$. State $|n\rangle$ has decay rate Γ_n to the continuum. The $|0\rangle \leftrightarrow |1\rangle$ transition frequency is Ω .

The circuit of Fig. 1 has the Hamiltonian

$$\mathcal{H} = \frac{p_q^2}{2\tilde{C}_{jq}} - E_{jq}\cos\phi_q - \frac{\Phi_0}{2\pi}I_q\phi_q + \frac{p_b^2}{2\tilde{C}_b} - E_{jb}\cos\phi_b - \frac{\Phi_0}{2\pi}I_b\phi_b + \frac{p_qp_b}{\tilde{C}_c}; \qquad (1)$$

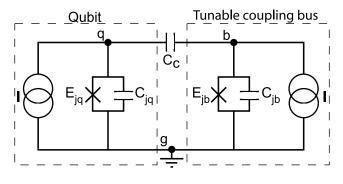


FIG. 1. A pair of capacitively coupled CBJJ qubits.

 p_i is the charge at node *i* and ϕ_i the phase difference across junction i; "q" ("b") denotes qubit (bus). The effective capacitances are $\tilde{C}_{jq} = C_{jq} + (C_{jb}^{-1} + C_c^{-1})^{-1}$, $\tilde{C}_{jb} = C_{jb} + (C_{jq}^{-1} + C_c^{-1})^{-1}$, and $\tilde{C}_c = C_{jq}C_{jb}(C_{jq}^{-1} + C_{jb}^{-1} + C_c^{-1})$. Below, we take both junctions identical: $C_{jq}^{j} = C_{jb} \equiv C_j$ and $E_{jq} = E_{jb} \equiv E_j$.

For near-critical bias, the washboard potentials are well approximated by cubic ones [20] and the junctions can be treated as anharmonic oscillators. Using this analogy, the charge at node *i* is $p_i =$ $i(2\pi/\Phi_0)\sqrt{m\hbar\omega_p/2(a_i^{\dagger}-a_i)},$ with the "mass" $m = \tilde{C}_{\rm i} (\Phi_0^{\rm v}/2\pi)^2$ and the plasma frequency $\omega_{\rm pi} =$ $\sqrt{2\pi I_c/\tilde{C}_j \Phi_0} [1 - (I_{\text{bias},i}/I_c)^2]^{1/4}; a_i^{(\dagger)}$ is an annihilation (creation) operator [19,20].

Expressing (1) in the basis $\{|0_{a}\rangle, |1_{a}\rangle, |2_{a}\rangle\} \otimes$ $\{|0_b\rangle, |1_b\rangle, |2_b\rangle\}$, we find the coupled eigenstates. First, focus on the Hamiltonian \mathcal{H}_2 in \mathcal{L} , the span of $\{|0_q 1_b\rangle, |1_q 0_b\rangle\}$: To first order in the anharmonicity,

$$\mathcal{H}_{2} = \begin{pmatrix} E_{q0} + E_{b1} & \gamma/2 \\ \gamma/2 & E_{q1} + E_{b0} \end{pmatrix},$$
(2)

where the coupling coefficient is $\gamma \equiv \hbar \sqrt{\omega_{pq} \omega_{pb}} C_j / C_c$ and E_{ik} is the energy of level k. Without coupling, $|0_q 1_b\rangle$ and $|1_{a}0_{b}\rangle$ are degenerate for bias currents such that $E_{q1} - \dot{E}_{q0} = E_{b1} - E_{b0}$. A nonzero γ lifts the degeneracy, and the new (maximally entangled) eigenstates are

$$|\psi_{\pm}\rangle \equiv (|0_q 1_b\rangle \pm |1_q 0_b\rangle)/\sqrt{2}.$$
 (3)

In resonance, \mathcal{H}_2 thus acts as $e^{-i\sigma_x\gamma\tau/2\hbar}$ in \mathcal{L} and as phase factors outside. Hence, for a system prepared in $|1_q 0_b\rangle$, the probability to find the qubit in $|1_q\rangle$ oscillates with period $T_{\text{Rabi}} = h/\gamma$. For a single CBJJ, such oscillations occur only under current bias at frequency Ω [2,3]. Oscillations for the coupled qubit and bus without applied resonant perturbation on them individually then demonstrate their entanglement.

Anharmonicity is crucial here as it keeps other relevant level pairs out of resonance, suppressing leakage out of \mathcal{L} . However, $p_a p_b / \tilde{C}_c$ in (1) causes nonresonant leakage, in particular, to $|2_{a(b)}\rangle$. These states are closer to the top of the potential barrier, so $\Gamma_{2,q(b)}$ are large. Hence, poisoning of $|\psi_{\pm}\rangle$ with $|2_{q(b)}\rangle$ shortens the coherence time.

We evaluate the extent of this leakage numerically. The Hamiltonian of each anharmonic oscillator is expressed in terms of about 20 harmonic-oscillator eigenstates and diagonalized. For each junction, we use $C_i = 6 \text{ pF}$ and $I_c = 21 \ \mu A$ [2]. With $I_{bias} = 20.8 \ \mu A$, each well contains three levels. We take $C_c = 25$ fF, minimizing leakage while keeping a reasonable $T_{\text{Rabi}} \approx 40 \text{ ns}$ (see below) [2].

We find that $|2_{q(b)}\rangle$ poisons $|\psi_{\pm}\rangle$ with a small probability $(P_2 \sim 10^{-6})$ only, as expected. The coupled system's other states also have weak poisoning by $|2_{q(b)}\rangle$; worst is

the eigenstate close to $|1_q 1_b\rangle$, with $P_2 \sim 10^{-4}$. Roughly, the lifetime of a state with poisoning P_2 is $(P_2\Gamma_2)^{-1}$. Since $\Gamma_2/\Gamma_1 \sim 10^3$ [2], then $P_2 \leq 10^{-4}$ should hardly change the lifetime of the qubit or bus.

When the bus is not tuned to the qubit's frequency Ω_{a} , the two are decoupled. For this, we keep the qubit's bias constant, and for the bus decrease it to 20.43 μ A; each well then contains about 11 levels. The eigenstates are now computed as $0.007|0_q1_b\rangle + 0.999|1_q0_b\rangle$ and $0.999|0_{a}1_{b}\rangle + 0.007|1_{a}0_{b}\rangle$, where poisoning by higher states with probabilities $\leq 10^{-6}$ has been omitted.

One can choose a $C_{\rm c}$ optimizing the effective quality of the coupled qubits, as shown in Fig. 2. To avoid further leakage and gate errors, the qubit-bus coupling should be turned on faster than T_{Rabi} but adiabatically with respect to the bus interlevel spacing, corresponding to ~ 1 ns [2]; this leaves a suitable window of turn-on time.

Let us turn to a pair of charge-phase qubits coupled through a CBJJ (Fig. 3). For the qubits, only two levels are considered. To be able to couple the bus to only one qubit at a time, we assume $\Omega_1 \neq \Omega_2$ for their level spacings. Similarly to the above, tuning the bus in resonance with Ω_i causes coherent oscillations between it and qubit *i*, while the other qubit is hardly affected.

As before, the interaction Hamiltonian couples the bus charge to the qubit-island charge and, in the logical basis for the qubit [1], takes the form $\sigma_{ix} p_{\rm b} / \tilde{C}_{\rm c}$. The qubitbus coupling coefficient is $\gamma' \equiv \sqrt{2}\beta(2e)(2\pi/\Phi_0)^2 \times$ $\sqrt{m\hbar\omega_{\rm pb}}/\tilde{C}_{\rm c}$, where $\tilde{C}_{\rm c}$ now depends on the total

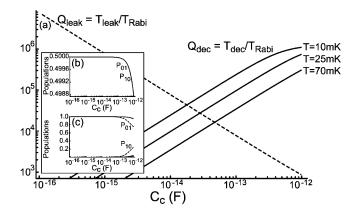


FIG. 2. Quality of coupled identical CBJJ qubits. (a) Decoherence time T_{dec} (full lines) and leakage time T_{leak} (dashed line) over the oscillation period T_{Rabi} , vs the coupling capacitance C_c . We take $T_{dec}^{-1} = T_1^{-1} + T_2^{-1}$ [see Eqs. (5) and (6)] and $T_{leak}^{-1} = \Gamma_2(1 - P_{01} - P_{10})$; P_{ij} is the population of $|i_q j_b\rangle$. The resonant cases ($I_{bias} = 20.8 \ \mu$ A) at T = 10, 25, and 70 mK are shown. At 25 mK [2], $C_c \sim 10$ fF maximizes the effective quality factor Q. (b) Populations P_{01} and P_{10} of $|\psi_+\rangle$ vs C_c in resonance. At large C_c , poisoning by other states reduces P_{01} and P_{10} . (c) Same as (b) but off resonance: $I_{\text{bias},q} = 20.8 \ \mu\text{A}$, $I_{\text{bias},b} = 20.43 \ \mu\text{A}$ (full lines), and $I_{\text{bias},b} = 20.74 \ \mu\text{A}$ (dashed lines).

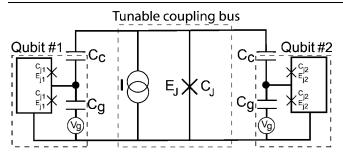


FIG. 3. A pair of charge-phase qubits capacitively coupled to a CBJJ.

capacitances of both qubits $C_{\Sigma,i} = C_{gi} + 2C_{ji}$. The number β depends on the ratio of the qubit island's charging and Josephson energies; we take $\beta = 1.16$, corresponding to the parameters of Ref. [1].

For two-qubit operations, the qubits should interact sequentially with the bus which, at the end of the operation, should be disentangled from them. This can be done as follows. Assume the qubits are in an arbitrary state and the bus prepared in its ground state. The bus is first tuned to Ω_1 for a time t_1 such that $\gamma' t_1/2\hbar = \pi/2$. It is then tuned to Ω_2 for a time t_2 with $\gamma' t_2/2\hbar = \pi/4$ and, finally, tuned again to Ω_1 for another t_1 . Afterwards, the bus is disentangled from the qubits. Omitting some phase factors, the net effect is to implement a square root of swap on the qubits. Together with single-qubit operations, this gate is universal for quantum computation [21]. The phase factors have to be accounted for. Since all energies involved are known from numerics and depend on experimentally accessible parameters, this should not be a problem. Moreover, since these qubits always have $\Omega_i \neq 0$, they accumulate phase shifts. Refocusing on the idle qubit is therefore assumed.

As above, leakage can occur to higher bus states. Taking, e.g., $I_c = 147.9 \ \mu A$, $C_j = 5.8 \ pF$ [3], and $I_{bias} \ge 0.99I_c$, then Ω_b is in the range of the qubit energy splitting in Ref. [1]. For the qubits, we take $C_{\Sigma} = 5.5 \ fF$, and Ω_1 and Ω_2 equal to Ω_b at $I_{bias} = 146.5 \ \mu A$ and 146.75 μA , respectively. Further, $C_c = 0.1 \ fF$. These values reduce mixing while keeping the coherent oscillations as fast as possible, $h/\gamma' \sim 100 \ ns$, of the order of the single-qubit Rabi period under microwave excitation in Ref. [1].

Since charge-phase qubits are at least as anharmonic as CBJJs, the leakage per qubit will be no larger than for the circuit in Fig. 1. With two qubits, the total Hilbert space is however larger, leaving more room for leakage. A higher density of states also means that operations must be slower to avoid spurious transitions, hence the longer Rabi period. As above, poisoning with $|2_b\rangle$ has probability $P_2 \sim 10^{-4}$ and smaller C_c helps to avoid mixing, but at the price of a longer Rabi period. [A small C_c also ensures that the qubit islands' charging energies are virtually unchanged.] Moreover, the qubit-bus eigenstates are not

maximally entangled as in (3), their amplitudes having a small difference $\sim 10^{-3}$. This will have to be accounted for when realizing logic operations. Finally, biasing the bus at $I_{\text{bias}} = 146.6 \ \mu\text{A}$ decouples it from both qubits, again with $P_2 \sim 10^{-4}$.

Besides leakage, other imperfections must be dealt with, in particular, relaxation and dephasing due to fluctuations of the control parameters— I_{bias} , gate voltage, etc. The effect of these noises on a single qubit or CBJJ has been given in Refs. [5,22]. Here we study them for the coupled system near the degeneracy point. Consider, e.g., the CBJJs in Fig. 1. Major sources of decoherence are the qubit $\delta I_q(t)$ and bus $\delta I_b(t)$ bias noises. These correspond to two separate environments, leading to independent fluctuations of ω_{pq} and ω_{pb} . Near degeneracy, focus again on the subspace \mathcal{L} . First rewrite (2) as $\mathcal{H}_2 =$ $\frac{1}{2}\epsilon(\sigma_z\cos\theta + \sigma_x\sin\theta)$, where $\cos\theta = (\Omega_q + \Omega_b)/\epsilon$, $\sin\theta = \gamma/\epsilon$, and $\epsilon = \sqrt{(\Omega_q + \Omega_b)^2 + \gamma^2}$. Then, expand \mathcal{H}_2 to $\mathcal{O}(\delta I)$, obtaining the system-bath Hamiltonian $\mathcal{H}_{\text{SB}} = \tau_z(X_q + X_b) + \tau_x(X'_q + X'_b)$. The τ_n are Pauli matrices in the eigenbasis of \mathcal{H}_2 and $X_i^{(l)}$ are bath operators.

For an environment represented by real impedances $Z(\omega) = R_I$ in parallel to each junction, the spectral density of the bath operators is $J(\omega) = J_x(\omega) + J_z(\omega)$, where

$$\frac{R_I J_z(\omega)}{\omega} = \left[\frac{\omega_{\rm pq} I_{\rm bias,q}}{4(I_{\rm cq}^2 - I_{\rm bias,q}^2)} \left(\frac{\gamma \sin\theta}{2\omega_{\rm pq}} - \hbar \cos\theta\right)\right]^2 + \left[\frac{\omega_{\rm pb} I_{\rm bias,b}}{4(I_{\rm cb}^2 - I_{\rm bias,b}^2)} \left(\frac{\gamma \sin\theta}{2\omega_{\rm pb}} + \hbar \cos\theta\right)\right]^2, \quad (4)$$

and similarly for $J_x(\omega)$ but with $\theta \mapsto \theta + \pi/2$. The effects of the two independent baths add up in $J(\omega)$.

The relaxation and dephasing rates now become [23]

$$T_1^{-1} = J_x(\epsilon/\hbar) \coth(\epsilon/2k_{\rm B}T)/2\hbar, \tag{5}$$

$$T_2^{-1} = T_1^{-1}/2 + 2\pi\alpha k_{\rm B}T/\hbar, \tag{6}$$

where $\alpha = J_z(\omega)/2\pi\hbar\omega$ for $\omega \to 0$. For the CBJJ, long coherence times require an environment with sufficiently high impedance, engineered to be Re $Z(\omega) \approx 560 \text{ k}\Omega$ in Ref. [2] (instead of the standard ~100 Ω at microwave frequencies). With this R_I , T = 25 mK, and the above parameters for two CBJJs, $T_{1,2}$ are ~1 ms at exact resonance. Out of resonance, T_1 grows while T_2 stays of the same order. This lower bound on $T_{1,2}$ is > 10³ times the decoherence time of the decoupled system [1–3], so $\delta I_{q,b}$ should hardly affect the coherence.

For a charge-phase qubit at the working point, voltage fluctuations δV across the coupling-bus impedance $Z_{\rm b}(\omega)$ affect the qubit island through $\mathcal{H}_{\rm SB} \sim e\beta\delta V(C_{\rm c}/C_{\Sigma})\tau'_x$. Here, τ'_x is a Pauli matrix in the single-qubit eigenbasis. As is clear from the general (5) and (6), there is no dephasing since $\mathcal{H}_{\rm SB}$ does not couple to τ'_z [1]. Moreover, in the case of a purely resistive $Z_{\rm b}(\omega)$, and for now considering only the junctions' capacitance [5], the spectrum of δV is centered at $\omega = 0$. With, e.g., a large Re $Z_{\rm b}(\omega) \approx 560 \,\rm k\Omega$ as above, this spectrum is very narrow and its weight at $\Omega_{1,2}$ small. The relaxation due to $Z_{\rm b}$ is therefore weak [24].

Finally, let us generalize to other qubit designs. The above holds if the interaction Hamiltonian is completely off diagonal in the computational basis. If it is of the form $\sigma_{zq} \otimes q_b$, recoupling can be used [25]. Start from the relations $H\sigma_x H = \sigma_z$ and $H\sigma_z H = \sigma_x$ for the Hadamard gate H [7]. Since $H_q(B_{xq}\sigma_{xq} + \Omega_b\sigma_{zb} + \frac{1}{2}\gamma\sigma_{zq} \otimes p_b)H_q = B_{xq}\sigma_{zq} + \Omega_b\sigma_{zb} + \frac{1}{2}\gamma\sigma_{xq} \otimes p_b$, applying H on the qubit before and after the qubit-bus interaction (realized here by taking the single-qubit Hamiltonian as $B_{xq}\sigma_{xq}$ with $B_{xq} = \Omega_b$), the coupled system will behave as if it had an off-diagonal interaction. All our results then apply.

In conclusion, we have considered a CBJJ acting as a tunable LC circuit to mediate entanglement between superconducting qubits and perform logic operations. The method allows coupling qubits not just with different parameters, but of different kinds: The two qubits in Fig. 3 need not be the same. It allows one to switch the coupling on and off without tuning individual qubits. Estimates show that no significant additional relaxation or dephasing is introduced into the system. Leakage to higher states can be minimized by choosing the junction parameters and coupling capacitances. The issue of leakage has been addressed previously [26], and this should be adapted to apply here. Since the qubits and LC circuit can be optimized independently, this gives reason for optimism. Our approach thus has the potential to lead to a universal coupling scheme for solid-state qubit registers.

As this article was being finalized, a paper investigating capacitive coupling between charge qubits through an LC circuit appeared on the LANL preprint server. In Ref. [27], coupling between the qubits is realized using both on- and off-resonant pulses with the LC circuit.

A. B. thanks J. M. Martinis for discussions and for giving a copy of his work prior to publication. We thank M. H. S. Amin, J. Gallop, A. Golubov, J. P. Hilton, E. Il'ichev, S. Lacelle, S. Marchand, A. N. Omelyanchouk, A. Yu. Smirnov, A. M. Tremblay, and A. Tzalenchuk for discussions and remarks on the manuscript. A. B. as supported by NSERC, FCAR, D-Wave Systems Inc., and IMSI.

- *Electronic address: alexandre.blais@yale.edu Present address: Department of Physics, Yale University, P.O. Box 208120, New Haven, CT 06520-8120. [†]Electronic address: alec@dwavesys.com [‡]Electronic address: zagoskin@dwavesys.com
- [1] D. Vion et al., Science **296**, 886 (2002).
- [2] J. M. Martinis et al., Phys. Rev. Lett. 89, 117901 (2002).
- [3] Y. Yu et al., Science **296**, 889 (2002).
- [4] Yu. A. Pashkin et al., Nature (London) 421, 823 (2003).
- [5] Y. Makhlin et al., Rev. Mod. Phys. 73, 357 (2001).
- [6] M. H. Devoret et al., Phys. Rev. Lett. 64, 1824 (1990).
- [7] M. A. Nielsen and I. L. Chuang, *Quantum Computation and Quantum Information* (Cambridge University Press, Cambridge, England, 2000).
- [8] J. M. Martinis (private communication).
- [9] C. P. Slichter, *Principles of Magnetic Resonance* (Springer-Verlag, Berlin, 1980), 2nd ed.
- [10] J. M. Raimond et al., Rev. Mod. Phys. 73, 565 (2001).
- [11] J. I. Cirac and P. Zoller, Phys. Rev. Lett. 74, 4091 (1995).
- [12] A. Yu. Smirnov and A. M. Zagoskin, cond-mat/0207214.
- [13] O. Buisson and F.W.J. Hekking, in *Macroscopic Quantum Coherence and Quantum Computing*, edited by D.V. Averin (Kluwer, New York, 2001, p. 137.
- [14] F. Marquardt and C. Bruder, Phys. Rev. B 63, 054514 (2001).
- [15] W. A. Al-Saidi and D. Stroud, Phys. Rev. B 65, 014512 (2001).
- [16] E. Il'ichev et al., Appl. Phys. Lett. 80, 4184 (2002).
- [17] P. R. Johnson et al., Phys. Rev. B 67, 020509 (2003).
- [18] F.W. J. Hekking *et al.*, cond-mat/0201284.
- [19] J. Clarke et al., Science 239, 992 (1988).
- [20] A. J. Leggett, in *Chance and Matter*, edited by J. Souletie *et al.* (North-Holland, Amsterdam, 1987), p. 395.
- [21] D. Loss and D. P. DiVincenzo, Phys. Rev. A 57, 120 (1998).
- [22] J. M. Martinis et al. (unpublished).
- [23] M. Grifoni et al., Eur. Phys. J. B 10, 719 (1999).
- [24] A. Blais, Ph.D. thesis, Université de Sherbrooke, 2002.
- [25] D. A. Lidar et al., Quant. Inf. Processing 1, 155 (2002).
- [26] R. Fazio *et al.*, Phys. Rev. Lett. **83**, 5385 (1999); L. Tian and S. Lloyd, Phys. Rev. A **62**, 050301 (2000); L.-A. Wu *et al.*, Phys. Rev. Lett. **89**, 127901 (2002).
- [27] F. Plastina and G. Falci, cond-mat/0206586.